

Cancer Care in Ohio







Total Population: 11,780,017

Number of Oncology Practices: 66

Number of Oncologists: 964

Cases Diagnosed (Projected 2022)

73,700

Medicare Beneficiaries (December 2021) 2,415,802

Uninsured Rate (Percent of Population and State Rank, 2020) 6.2% (31st)

Cancer Deaths (Projected 2022)

25,120

Medicaid & CHIP Beneficiaries (November 2021) 3,156,921

NIH Research Impact

NIH Funded Institutions (2021) **63**

Total NIH Grant Funding (2021) \$916,306,875

Research Projects Funded (2021) 1,941

NIH Funding Improves Research Opportunity

Two NCI Designated Cancer Centers **987** NCI supported clinical trials

NIH Funding Improves Economic Opportunity

NIH grants created and supported more than **15,478 jobs** in 2021 and generated **\$2.529 billion** in new economic activity.

Telehealth Utilization in Ohio

51.7% of Medicare beneficiaries used telehealth services between March 2020 and February 2021.

Quality Improvement

There are 282 practices certified by ASCO's Quality Oncology Practice Initiative; Eight are in Ohio.

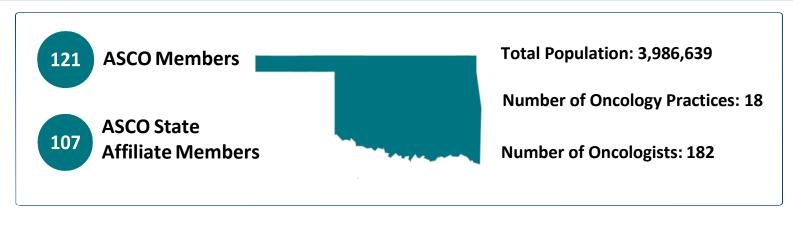
Sources

AMA Physician Masterfile, 2022
American Cancer Society Cancer Statistics Center, 2022
ASCO Workforce Information System
Census Bureau, Annual Population Estimates, 2021
CMS, Medicare Enrollment Dashboard, December 2021
CMS Medicare Physician Compare, 2022
Data.CMS,gov, Oncology Care Model





Cancer Care in Oklahoma



Cases Diagnosed (Projected 2022)

23,700

Medicare Beneficiaries (December 2021) 765,193

Uninsured Rate (Percent of Population and State Rank, 2020) 14.5% (2nd)

Cancer Deaths (Projected 2022)

8,620

Medicaid & CHIP Beneficiaries (November 2021)



NIH Research Impact

NIH Funded Institutions (2021)

18

Total NIH Grant Funding (2021) \$128,261,182 Research Projects Funded (2021)
278

NIH Funding Improves Research Opportunity

One NCI Designated Cancer Center 348 NCI supported clinical trials

NIH Funding Improves Economic Opportunity

NIH grants created and supported more than **2,927 jobs** in 2021 and generated **\$403 million** in new economic activity.

Telehealth Utilization in Oklahoma

44.8% of Medicare beneficiaries used telehealth services between March 2020 and February 2021.

Quality Improvement

There are 282 practices certified by ASCO's Quality Oncology Practice Initiative; **One** is in Oklahoma.

Sources

AMA Physician Masterfile, 2022
American Cancer Society Cancer Statistics Center, 2022
ASCO Workforce Information System
Census Bureau, Annual Population Estimates, 2021
CMS, Medicare Enrollment Dashboard, December 2021
CMS Medicare Physician Compare, 2022
Data.CMS,gov, Oncology Care Model





Cancer Care in Oregon



Cases Diagnosed (Projected 2022) 25,130

Medicare Beneficiaries (December 2021) 905,343

Uninsured Rate (Percent of Population and State Rank, 2020) 4.7% (42nd)

Cancer Deaths (Projected 2022)

8,460

Medicaid & CHIP Beneficiaries (November 2021) 1,252,453

NIH Research Impact

NIH Funded Institutions (2021)
43

Total NIH Grant Funding (2021) \$399,538,409

Research Projects Funded (2021) **793**

NIH Funding Improves Research Opportunity

One NCI Designated Cancer Center 393 NCI supported clinical trials

NIH Funding Improves Economic Opportunity

NIH grants created and supported more than **6,698 jobs** in 2021 and generated **\$986 million** in new economic activity.

Telehealth Utilization in Oregon

55.8% of Medicare beneficiaries used telehealth services between March 2020 and February 2021.

Quality Improvement

There are 282 practices certified by ASCO's Quality Oncology Practice Initiative; Two are in Oregon.


Sources

AMA Physician Masterfile, 2022
American Cancer Society Cancer Statistics Center, 2022
ASCO Workforce Information System
Census Bureau, Annual Population Estimates, 2021
CMS, Medicare Enrollment Dashboard, December 2021
CMS Medicare Physician Compare, 2022
Data.CMS.gov, Oncology Care Model





Cancer Care in Pennsylvania



Medicare **Uninsured Rate Cases Diagnosed** 85,110 Beneficiaries 2,818,067 (Percent of Population (Projected 2022) (December 2021) and State Rank, 2020) Medicaid & CHIP Cancer Deaths 3,459,298 27,260 **Beneficiaries** (Projected 2022) (November 2021)

NIH Research Impact

NIH Funded Institutions (2021) **105**

Total NIH Grant Funding (2021) \$2,069,152,946 Research Projects Funded (2021) 4,133

5.5%

(35th)

NIH Funding Improves Research Opportunity

Five NCI Designated Cancer Centers **1,137** NCI supported clinical trials

NIH Funding Improves Economic Opportunity

NIH grants created and supported more than **28,928 jobs** in 2021 and generated **\$5.286 billion** in new economic activity.

Telehealth Utilization in Pennsylvania

53.8% of Medicare beneficiaries used telehealth services between March 2020 and February 2021.

Quality Improvement

There are 282 practices certified by ASCO's Quality Oncology Practice Initiative; Sixteen are in Pennsylvania.


Sources

AMA Physician Masterfile, 2022
American Cancer Society Cancer Statistics Center, 2022
ASCO Workforce Information System
Census Bureau, Annual Population Estimates, 2021
CMS, Medicare Enrollment Dashboard, December 2021
CMS Medicare Physician Compare, 2022
Data. CMS, gov, Oncology Care Model





Cancer Care in Puerto Rico



Cases Diagnosed (Projected 2018)

Medicare Beneficiaries (December 2020) 752,378

Uninsured Rate (Percent of Population and State Rank, 2019) 7.8% (28th)

Cancer Deaths (Projected 2018)

5,023

Medicaid & CHIP Beneficiaries (November 2020) 1,463,374

NIH Research Impact

NIH Funded Institutions (2020)
11

Total NIH Grant Funding (2020) \$49,611,681

Research Projects Funded (2020)
77

NIH Funding Improves Research Opportunity

Zero NCI Designated Cancer Center **65** NCI supported clinical trials

NIH Funding Improves Economic Opportunity

NIH grants created and supported more than **37,000 jobs** in 2017.

Quality Improvement

There are 127 practices in CMS' Oncology Care Model; **Zero** are in Puerto Rico.

Sources

AMA Physician Masterfile, 2021
American Cancer Society Cancer Statistics Center, 2021
ASCO Workforce Information System
Census Bureau, 2020 Census Apportionment Results
CMS, Medicare Enrollment Dashboard, December 2020
CMS Medicare Physician Compare, 2021
Data.CMS.gov, Oncology Care Model





Cancer Care in Rhode Island





Total Population: 1,095,610

Number of Oncology Practices: 7

Number of Oncologists: 100

Cases Diagnosed (Projected 2022)

7,030

Medicare Beneficiaries (December 2021) 229,539

Uninsured Rate (Percent of Population and State Rank, 2020) 3.1% (49th)

Cancer Deaths (Projected 2022)

2,170

Medicaid & CHIP Beneficiaries (November 2021)



NIH Research Impact

NIH Funded Institutions (2021)
23

Total NIH Grant Funding (2021) \$247,977,550 Research Projects Funded (2021)
536

NIH Funding Improves Research Opportunity

Zero NCI Designated Cancer Centers **97** NCI supported clinical trials

NIH Funding Improves Economic Opportunity

NIH grants created and supported more than **3,033 jobs** in 2021 and generated **\$504 million** in new economic activity.

Telehealth Utilization in Rhode Island

58.7% of Medicare beneficiaries used telehealth services between March 2020 and February 2021.

Quality Improvement

There are 282 practices certified by ASCO's Quality Oncology Practice Initiative; Two are in Rhode Island.

Sources

AMA Physician Masterfile, 2022
American Cancer Society Cancer Statistics Center, 2022
ASCO Workforce Information System
Census Bureau, Annual Population Estimates, 2021
CMS, Medicare Enrollment Dashboard, December 2021
CMS Medicare Physician Compare, 2022
Data.CMS gov, Oncology Care Model





Cancer Care in South Carolina



ASCO Members





Total Population: 5,190,705

Number of Oncology Practices: 27

Number of Oncologists: 289

Cases Diagnosed (Projected 2022)



Medicare
Beneficiaries
(December 2021)

1,139,097

Uninsured Rate (Percent of Population and State Rank, 2020) 8.5% (20th)

Cancer Deaths (Projected 2022)



Medicaid & CHIP Beneficiaries (November 2021)



NIH Research Impact

NIH Funded Institutions (2021)
29

Total NIH Grant Funding (2021) \$224,386,452 Research Projects Funded (2021)

477

NIH Funding Improves Research Opportunity

One NCI Designated Cancer Center 285 NCI supported clinical trials

NIH Funding Improves Economic Opportunity

NIH grants created and supported more than **4,667 jobs** in 2021 and generated **\$645 million** in new economic activity.

Telehealth Utilization in South Carolina

42% of Medicare beneficiaries used telehealth services between March 2020 and February 2021.

Quality Improvement

There are 282 practices certified by ASCO's Quality Oncology Practice Initiative; **Seven** are in South Carolina.

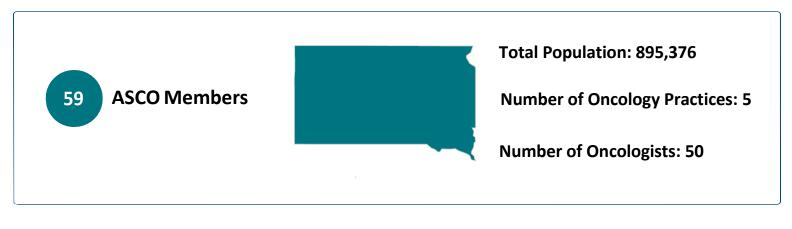
Sources

AMA Physician Masterfile, 2022
American Cancer Society Cancer Statistics Center, 2022
ASCO Workforce Information System
Census Bureau, Annual Population Estimates, 2021
CMS, Medicare Enrollment Dashboard, December 2021
CMS Medicare Physician Compare, 2022
Data. CMS, gov, Oncology Care Model





Cancer Care in South Dakota



Cases Diagnosed (Projected 2022) 5,370

Medicare Beneficiaries (December 2021)

186,247

Uninsured Rate (Percent of Population and State Rank, 2020) 9% (18th)

Cancer Deaths (Projected 2022)

1,740

Medicaid & CHIP Beneficiaries (November 2021)

133,898

NIH Research Impact

NIH Funded Institutions (2021)

6

Total NIH Grant Funding (2021) \$20,792,870 Research Projects Funded (2021)
36

NIH Funding Improves Research Opportunity

Zero NCI Designated Cancer Centers **129** NCI supported clinical trials

NIH Funding Improves Economic Opportunity

NIH grants created and supported more than **527 jobs** in 2021 and generated **\$73 million** in new economic activity.

Telehealth Utilization in South Dakota

35.1% of Medicare beneficiaries used telehealth services between March 2020 and February 2021.

Quality Improvement

There are 282 practices certified by ASCO's Quality Oncology Practice Initiative; **Two** are in South Dakota.


Sources

AMA Physician Masterfile, 2022
American Cancer Society Cancer Statistics Center, 2022
ASCO Workforce Information System
Census Bureau, Annual Population Estimates, 2021
CMS, Medicare Enrollment Dashboard, December 2021
CMS Medicare Physician Compare, 2022
Data. CMS, gov, Oncology Care Model





Cancer Care in Tennessee



Cases Diagnosed (Projected 2022)

42,200

Medicare
Beneficiaries
(December 2021)

1,409,142

Uninsured Rate (Percent of Population and State Rank, 2020)

11.4% (9th)

Cancer Deaths (Projected 2022)

14,390

Medicaid & CHIP Beneficiaries (November 2021)



NIH Research Impact

NIH Funded Institutions (2021)
29

2021) Total NIH Grant Funding (2021) \$677,474,370 Research Projects Funded (2021) 1,295

NIH Funding Improves Research Opportunity

Two NCI Designated Cancer Centers **477** NCI supported clinical trials

NIH Funding Improves Economic Opportunity

NIH grants created and supported more than **10,678 jobs** in 2021 and generated **\$1.756 billion** in new economic activity.

Telehealth Utilization in Tennessee

34.8% of Medicare beneficiaries used telehealth services between March 2020 and February 2021.

Quality Improvement

There are 282 practices certified by ASCO's Quality Oncology Practice Initiative; **Six** are in Tennessee.

Sources

AMA Physician Masterfile, 2022
American Cancer Society Cancer Statistics Center, 2022
ASCO Workforce Information System
Census Bureau, Annual Population Estimates, 2021
CMS, Medicare Enrollment Dashboard, December 2021
CMS Medicare Physician Compare, 2022
Data. CMS, gov, Oncology Care Model





Cancer Care in Texas







Total Population: 29,527,941

Number of Oncology Practices: 74

Number of Oncologists: 1,633

Cases Diagnosed (Projected 2022)



Medicare Beneficiaries (December 2021)



Uninsured Rate (Percent of Population and State Rank, 2020)



Cancer Deaths (Projected 2022)



Medicaid & CHIP Beneficiaries (November 2021)



NIH Research Impact

NIH Funded Institutions (2021)

116

Total NIH Grant Funding (2021) \$1,643,831,655

Research Projects Funded (2021) **3,411**

NIH Funding Improves Research Opportunity

Four NCI Designated Cancer Centers **2,140** NCI supported clinical trials

NIH Funding Improves Economic Opportunity

NIH grants created and supported more than **34,394 jobs** in 2021 and generated **\$5.399 billion** in new economic activity.

Telehealth Utilization in Texas

55.7% of Medicare beneficiaries used telehealth services between March 2020 and February 2021.

Quality Improvement

There are 282 practices certified by ASCO's Quality Oncology Practice Initiative; **Ten** are in Texas.


Sources

AMA Physician Masterfile, 2022
American Cancer Society Cancer Statistics Center, 2022
ASCO Workforce Information System
Census Bureau, Annual Population Estimates, 2021
CMS, Medicare Enrollment Dashboard, December 2021
CMS Medicare Physician Compare, 2022
Data. CMS, gov, Oncology Care Model





Cancer Care in Utah





Total Population: 3,337,975

Number of Oncology Practices: 7

Number of Oncologists: 181



13,190

Medicare Beneficiaries (December 2021) 430,487

Uninsured Rate (Percent of Population and State Rank, 2020) 9.7% (14th)

Cancer Deaths (Projected 2022)

3,540

Medicaid & CHIP Beneficiaries (November 2021)



NIH Research Impact

NIH Funded Institutions (2021)
21

Total NIH Grant Funding (2021) \$260,573,076 Research Projects Funded (2021)
615

NIH Funding Improves Research Opportunity

One NCI Designated Cancer Center 397 NCI supported clinical trials

NIH Funding Improves Economic Opportunity

NIH grants created and supported more than **5,354 jobs** in 2021 and generated **\$731 million** in new economic activity.

Telehealth Utilization in Utah

43.5% of Medicare beneficiaries used telehealth services between March 2020 and February 2021.

Quality Improvement

There are 282 practices certified by ASCO's Quality Oncology Practice Initiative; **Zero** are in Utah.

Sources

AMA Physician Masterfile, 2022
American Cancer Society Cancer Statistics Center, 2022
ASCO Workforce Information System
Census Bureau, Annual Population Estimates, 2021
CMS, Medicare Enrollment Dashboard, December 2021
CMS Medicare Physician Compare, 2022
Data. CMS, gov, Oncology Care Model





Cancer Care in Vermont



Northern New England 507 **ASCO State Affiliate Members** (Maine, New Hampshire, Vermont)



Total Population: 645,570

Number of Oncology Practices: 9

Number of Oncologists: 53

Cases Diagnosed (Projected 2022)

4,260

Medicare **Beneficiaries** (December 2021) 156,074

Uninsured Rate (Percent of Population and State Rank, 2020)

2.6% (50th)

Cancer Deaths (Projected 2022) 1,460

Medicaid & CHIP **Beneficiaries** (November 2021)



NIH Research Impact

NIH Funded Institutions (2021)

Total NIH Grant Funding (2021) \$66,351,470

Research Projects Funded (2021) 129

NIH Funding Improves Research Opportunity

Zero NCI Designated Cancer Centers 80 NCI supported clinical trials

NIH Funding Improves Economic Opportunity

NIH grants created and supported more than 1,026 jobs in 2021 and generated \$146 million in new economic activity.

Telehealth Utilization in Vermont

53.8% of Medicare beneficiaries used telehealth services between March 2020 and February 2021.

Quality Improvement

There are 282 practices certified by ASCO's Quality Oncology Practice Initiative; **Zero** are in Vermont.

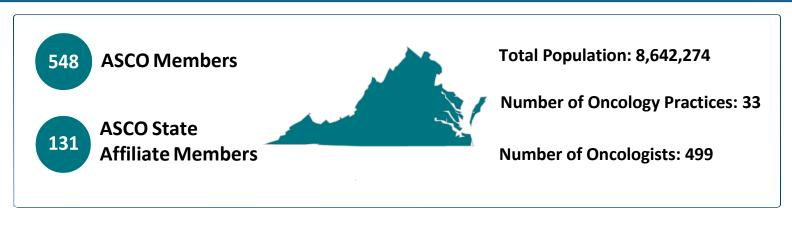
Sources

AMA Physician Masterfile, 2022 American Cancer Society Cancer Statistics Center, 2022 ASCO Workforce Information System Census Bureau, Annual Population Estimates, 2021 CMS, Medicare Enrollment Dashboard, December 2021 CMS Medicare Physician Compare, 2022 Data.CMS.gov, Oncology Care Mode





Cancer Care in Virginia



Cases Diagnosed (Projected 2022)

46,670

Medicare Beneficiaries (December 2021) 1,584,660

Uninsured Rate (Percent of Population and State Rank, 2020) 5.5% (35th)

Cancer Deaths (Projected 2022)

15,280

Medicaid & CHIP Beneficiaries (November 2021)



NIH Research Impact

NIH Funded Institutions (2021)
67

Total NIH Grant Funding (2021) \$540,017,630 Research Projects Funded (2021) **962**

NIH Funding Improves Research Opportunity

Two NCI Designated Cancer Centers **365** NCI supported clinical trials

NIH Funding Improves Economic Opportunity

NIH grants created and supported more than **8,110 jobs** in 2021 and generated **\$1.541 billion** in new economic activity.

Telehealth Utilization in Virginia

50.3% of Medicare beneficiaries used telehealth services between March 2020 and February 2021.

Quality Improvement

There are 282 practices certified by ASCO's Quality Oncology Practice Initiative; Eleven are in Virginia.

Sources

AMA Physician Masterfile, 2022
American Cancer Society Cancer Statistics Center, 2022
ASCO Workforce Information System
Census Bureau, Annual Population Estimates, 2021
CMS, Medicare Enrollment Dashboard, December 2021
CMS Medicare Physician Compare, 2022
Data. CMS, gov, Oncology Care Model





Cancer Care in Washington



ASCO Members



ASCO State Affiliate Members



Total Population: 7,738,692

Number of Oncology Practices: 32

Number of Oncologists: 636

Cases Diagnosed (Projected 2022)

42,620

Medicare Beneficiaries (December 2021) 1,440,573

Uninsured Rate (Percent of Population and State Rank, 2020)

7.8% 23rd)

Cancer Deaths (Projected 2022) 13,270

Medicaid & CHIP **Beneficiaries** (November 2021) 2,043,968

NIH Research Impact

NIH Funded Institutions (2021) 83

Total NIH Grant Funding (2021) \$1,420,361,201

Research Projects Funded (2021) 1,838

NIH Funding Improves Research Opportunity

One NCI Designated Cancer Center 668 NCI supported clinical trials

NIH Funding Improves Economic Opportunity

NIH grants created and supported more than 20,115 jobs in 2021 and generated \$3.472 billion in new economic activity.

Telehealth Utilization in Washington

50.7% of Medicare beneficiaries used telehealth services between March 2020 and February 2021.

Quality Improvement

There are 282 practices certified by ASCO's Quality Oncology Practice Initiative; Four are in Washington.

Sources

AMA Physician Masterfile, 2022 American Cancer Society Cancer Statistics Center, 2022 ASCO Workforce Information System Census Bureau, Annual Population Estimates, 2021 CMS, Medicare Enrollment Dashboard, December 2021 CMS Medicare Physician Compare, 2022 Data.CMS.gov, Oncology Care Mode





Cancer Care in West Virginia



Cases Diagnosed (Projected 2022) 12,690

Medicare Beneficiaries (December 2021) 443,500

Uninsured Rate (Percent of Population and State Rank, 2020) 5.1% (38th)

Cancer Deaths (Projected 2022)

4,460

Medicaid & CHIP Beneficiaries (November 2021)



NIH Research Impact

NIH Funded Institutions (2021)

Total NIH Grant Funding (2021) \$49,178,786

Research Projects Funded (2021)

102

NIH Funding Improves Research Opportunity

Zero NCI Designated Cancer Centers **109** NCI supported clinical trials

NIH Funding Improves Economic Opportunity

NIH grants created and supported more than **937 jobs** in 2021 and generated **\$140 million** in new economic activity.

Telehealth Utilization in West Virginia

50.5% of Medicare beneficiaries used telehealth services between March 2020 and February 2021.

Quality Improvement

There are 282 practices certified by ASCO's Quality Oncology Practice Initiative; Four are in West Virginia.

Sources

AMA Physician Masterfile, 2022
American Cancer Society Cancer Statistics Center, 2022
ASCO Workforce Information System
Census Bureau, Annual Population Estimates, 2021
CMS, Medicare Enrollment Dashboard, December 2021
CMS Medicare Physician Compare, 2022
Data. CMS, gov, Oncology Care Model





Cancer Care in Wisconsin







Total Population: 5,895,908

Number of Oncology Practices: 40

Number of Oncologists: 487

Cases Diagnosed (Projected 2022)

37,320

Medicare
Beneficiaries
(December 2021)

1,234,975

Uninsured Rate (Percent of Population and State Rank, 2020) 4.8% (40th)

Cancer Deaths (Projected 2022)

11,570

Medicaid & CHIP Beneficiaries (November 2021)



NIH Research Impact

NIH Funded Institutions (2021) **45**

Total NIH Grant Funding (2021) \$559,307,435

Research Projects Funded (2021) 1,043

NIH Funding Improves Research Opportunity

One NCI Designated Cancer Center 447 NCI supported clinical trials

NIH Funding Improves Economic Opportunity

NIH grants created and supported more than **9,091 jobs** in 2021 and generated **\$1.333 billion** in new economic activity.

Telehealth Utilization in Wisconsin

41.4% of Medicare beneficiaries used telehealth services between March 2020 and February 2021.

Quality Improvement

There are 282 practices certified by ASCO's Quality Oncology Practice Initiative; Nine are in Wisconsin.

Sources

AMA Physician Masterfile, 2022
American Cancer Society Cancer Statistics Center, 2022
ASCO Workforce Information System
Census Bureau, Annual Population Estimates, 2021
CMS, Medicare Enrollment Dashboard, December 2021
CMS Medicare Physician Compare, 2022
Data. CMS, gov, Oncology Care Model





Cancer Care in Wyoming



ASCO State
Affiliate Members



Total Population: 578,803

Number of Oncology Practices: 11

Number of Oncologists: 40

Cases Diagnosed (Projected 2022)

3,140

Medicare Beneficiaries (December 2021) 118,356

Uninsured Rate (Percent of Population and State Rank, 2020) 9.6% (16th)

Cancer Deaths (Projected 2022)

1,000

Medicaid & CHIP Beneficiaries (November 2021) 71,760

NIH Research Impact

NIH Funded Institutions (2021)

1

Total NIH Grant Funding (2021) \$12,840,373

Research Projects Funded (2021)
21

NIH Funding Improves Research Opportunity

Zero NCI Designated Cancer Centers **84** NCI supported clinical trials

NIH Funding Improves Economic Opportunity

NIH grants created and supported more than **325 jobs** in 2021 and generated **\$48 million** in new economic activity.

Telehealth Utilization in Wyoming

33.5% of Medicare beneficiaries used telehealth services between March 2020 and February 2021.

Quality Improvement

There are 282 practices certified by ASCO's Quality Oncology Practice Initiative; Zero are in Wyoming.

Sources

AMA Physician Masterfile, 2022
American Cancer Society Cancer Statistics Center, 2022
ASCO Workforce Information System
Census Bureau, Annual Population Estimates, 2021
CMS, Medicare Enrollment Dashboard, December 2021
CMS Medicare Physician Compare, 2022
Data. CMS, gov, Oncology Care Model

