


Cancer Care in Ohio





Total Population: 11,658,609

Cases Diagnosed (Projected 2018)

68,470

Medicare
Beneficiaries
(December 2017)

1,754,734

Number of Oncology Practices

89

Cancer Deaths (Projected 2018)

25,740

Medicaid & CHIP Beneficiaries (December 2017)

2,845,785

Number of Oncologists

928

NIH Research Impact

NIH Funded Institutions (2017) **57**

Total NIH Grant Funding (2017) \$754,319,250 Research Projects Funded (2017) 1,758

NIH Funding Improves Research Opportunity

Two NCI Designated Cancer Centers **765** NCI supported clinical trials

NIH Funding Improves Economic Opportunity

NIH grants created and supported more than **12,530 jobs** in 2017 and generated **\$2.04 billion** in new economic activity.

Quality Improvement

Nearly 300 practices are certified by ASCO's Quality Oncology Practice Initiative; **Ten** are in Ohio.

There are 190 practices in CMS' Oncology Care Model; **Eleven** are in Ohio.


Sources

American Cancer Society Facts and Figures, 2018
ASCO QOPI Certified Practices by State, 2018
ASCO Workforce Information System
CMS Medicare Physician Compare
CMS/Office of Enterprise Data & Analytics, March 2018





Cancer Care in Oklahoma



Cases Diagnosed (Projected 2018)

19,030

Medicare Beneficiaries (December 2017) 471,401

Number of Oncology Practices 24

Cancer Deaths (Projected 2018)

8,470

Medicaid & CHIP Beneficiaries (December 2017)

780,488

Number of Oncologists

182

NIH Research Impact

NIH Funded Institutions (2017)
12

Total NIH Grant Funding (2017) \$92,143,859

Research Projects Funded (2017)

186

NIH Funding Improves Research Opportunity

One NCI Designated Cancer Center **169** NCI supported clinical trials

NIH Funding Improves Economic Opportunity

NIH grants created and supported more than **2,126 jobs** in 2017 and generated **\$292 million** in new economic activity.

Quality Improvement

Nearly 300 practices are certified by ASCO's Quality Oncology Practice Initiative; **Two** are in Oklahoma

There are 190 practices in CMS' Oncology Care Model; **Five** are in Oklahoma.

Sources

American Cancer Society Facts and Figures, 2018
ASCO QOPI Certified Practices by State, 2018
ASCO Workforce Information System
CMS Medicare Physician Compare
CMS/Office of Enterprise Data & Analytics, March 2018





Cancer Care in Oregon



Cases Diagnosed (Projected 2018) 21,520

Medicare Beneficiaries (December 2017) 605,303

Number of Oncology Practices

29

Cancer Deaths (Projected 2018)

8,310

Medicaid & CHIP Beneficiaries (December 2017) 964,704

Number of Oncologists

296

NIH Research Impact

NIH Funded Institutions (2017)
45

Total NIH Grant Funding (2017) \$312,178,061

Research Projects Funded (2017)
655

NIH Funding Improves Research Opportunity

One NCI Designated Cancer Center 324 NCI supported clinical trials

NIH Funding Improves Economic Opportunity

NIH grants created and supported more than **5,213 jobs** in 2017 and generated **\$767.4 million** in new economic activity.

Quality Improvement

Nearly 300 practices are certified by ASCO's Quality Oncology Practice Initiative; **Two** are in Oregon

There are 190 practices in CMS' Oncology Care Model; **Three** are in Oregon.


Sources

American Cancer Society Facts and Figures, 2018
ASCO QOPI Certified Practices by State, 2018
ASCO Workforce Information System
CMS Medicare Physician Compare
CMS/Office of Enterprise Data & Analytics, March 2018





Cancer Care in Pennsylvania



Cases Diagnosed (Projected 2018)

80,960

Medicare Beneficiaries (December 2017) 2,033,373

Number of Oncology Practices 90

Cancer Deaths (Projected 2018)

28,620

Medicaid & CHIP Beneficiaries (December 2017)

2,970,369

Number of Oncologists

1,138

NIH Research Impact

NIH Funded Institutions (2017)

102

Total NIH Grant Funding (2017) \$1,672,904,696 Research Projects Funded (2017) 3.582

NIH Funding Improves Research Opportunity

Five NCI Designated Cancer Centers **886** NCI supported clinical trials

NIH Funding Improves Economic Opportunity

NIH grants created and supported more than **23,182 jobs** in 2017 and generated **\$4.2 billion** in new economic activity.

Quality Improvement

Nearly 300 practices are certified by ASCO's Quality Oncology Practice Initiative; **Sixteen** are in Pennsylvania.

There are 190 practices in CMS' Oncology Care Model; **Ten** are in Pennsylvania.


Sources

American Cancer Society Facts and Figures, 2018
ASCO QOPI Certified Practices by State, 2018
ASCO Workforce Information System
CMS Medicare Physician Compare
CMS/Office of Enterprise Data & Analytics, March 2018





Cancer Care in Puerto Rico



Cases Diagnosed (Projected 2018)

13,662

Medicare Beneficiaries (December 2017) 756,971

Number of Oncology Practices N/A

Cancer Deaths (Projected 2018)

5,023

Medicaid & CHIP Beneficiaries (December 2017) 1,004,000

Number of Oncologists



NIH Research Impact

NIH Funded Institutions (2017)

11

Total NIH Grant Funding (2017) \$43,230,349 Research Projects Funded (2017) **62**

NIH Funding Improves Research Opportunity

Zero NCI Designated Cancer Centers **51** NCI supported clinical trials

NIH Funding Improves Economic Opportunity

NIH grants created and supported more than **37,000 jobs** in 2017

Quality Improvement

Nearly 300 practices are certified by ASCO's Quality Oncology Practice Initiative;

One is in Puerto Rico.

There are 190 practices in CMS' Oncology Care Model; **Zero** are in Puerto Rico.

Sources

American Cancer Society Facts and Figures, 2018
ASCO QOPI Certified Practices by State, 2018
ASCO Workforce Information System
CMS Medicare Physician Compare
CMS/Office of Enterprise Data & Analytics, March 2018





Cancer Care in Rhode Island



Medicare **Cases Diagnosed Number of Oncology** 5,920 **Beneficiaries** 161,487 12 (Projected 2018) **Practices** (December 2017) **Medicaid & CHIP Cancer Deaths Beneficiaries** 2,180 312,705 **Number of Oncologists** 93 (Projected 2018) (December 2017)

NIH Research Impact

NIH Funded Institutions (2017)

16

Total NIH Grant Funding (2017) \$170,596,599 Research Projects Funded (2017)
486

NIH Funding Improves Research Opportunity

Zero NCI Designated Cancer Centers **76** NCI supported clinical trials

NIH Funding Improves Economic Opportunity

NIH grants created and supported more than **2,107 jobs** in 2017 and generated **\$350 million** in new economic activity.

Quality Improvement

Nearly 300 practices are certified by ASCO's Quality Oncology Practice Initiative; **Four** are in Rhode Island.

There are 190 practices in CMS' Oncology Care Model; **Zero** in Rhode Island.

Sources

American Cancer Society Facts and Figures, 2018
ASCO QOPI Certified Practices by State, 2018
ASCO Workforce Information System
CMS Medicare Physician Compare
CMS/Office of Enterprise Data & Analytics, March 2018







Cancer Care in South Carolina



Cases Diagnosed (Projected 2018)

30,450

Medicare Beneficiaries (December 2017) 728,631

Number of Oncology Practices

34

Cancer Deaths (Projected 2018)

10,630

Medicaid & CHIP Beneficiaries (December 2017)

1,009,409

Number of Oncologists

262

NIH Research Impact

NIH Funded Institutions (2017)
22

Total NIH Grant Funding (2017) \$183,487,335 Research Projects Funded (2017)
441

NIH Funding Improves Research Opportunity

One NCI Designated Cancer Center 305 NCI supported clinical trials

NIH Funding Improves Economic Opportunity

NIH grants created and supported more than **3,687 jobs** in 2017 and generated **\$509 million** in new economic activity.

Quality Improvement

Nearly 300 practices are certified by ASCO's Quality Oncology Practice Initiative; **Seven** are in South Carolina.

There are 190 practices in CMS' Oncology Care Model; **Four** are in South Carolina.

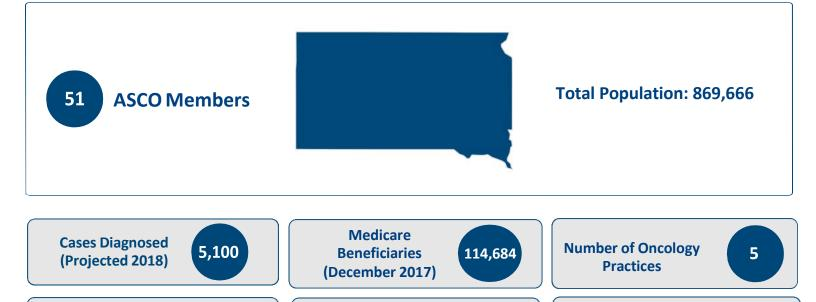
Sources

American Cancer Society Facts and Figures, 2018
ASCO QOPI Certified Practices by State, 2018
ASCO Workforce Information System
CMS Medicare Physician Compare
CMS/Office of Enterprise Data & Analytics, March 2018





Cancer Care in South Dakota



NIH Research Impact

118,085

Medicaid & CHIP

Beneficiaries

(December 2017)

NIH Funded Institutions (2017)

6

1,680

Cancer Deaths

(Projected 2018)

Total NIH Grant Funding (2017) \$23,546,895

Research Projects Funded (2017) **34**

Number of Oncologists

59

NIH Funding Improves Research Opportunity

Zero NCI Designated Cancer Centers **129** NCI supported clinical trials

NIH Funding Improves Economic Opportunity

NIH grants created and supported more than **495 jobs** in 2017 and generated **\$68.9 million** in new economic activity.

Quality Improvement

Nearly 300 practices are certified by ASCO's Quality Oncology Practice Initiative; **One** is in South Dakota.

There are 190 practices in CMS' Oncology Care Model; **Zero** are in South Dakota.

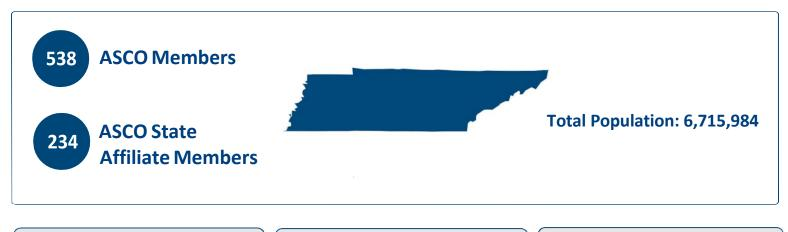
Sources

American Cancer Society Facts and Figures, 2018
ASCO QOPI Certified Practices by State, 2018
ASCO Workforce Information System
CMS Medicare Physician Compare
CMS/Office of Enterprise Data & Analytics, March 2018





Cancer Care in Tennessee



Cases Diagnosed (Projected 2018)

36,760

Medicare Beneficiaries (December 2017) 974,828

Number of Oncology Practices 38

Cancer Deaths (Projected 2018)

14,900

Medicaid & CHIP Beneficiaries (December 2017) 1,539,743

Number of Oncologists

468

NIH Research Impact

NIH Funded Institutions (2017)
24

Total NIH Grant Funding (2017) \$511,447,964 Research Projects Funded (2017) 1,100

NIH Funding Improves Research Opportunity

Two NCI Designated Cancer Centers **418** NCI supported clinical trials

NIH Funding Improves Economic Opportunity

NIH grants created and supported more than **8,027 jobs** in 2017 and generated **\$1.32 billion** in new economic activity.

Quality Improvement

Nearly 300 practices are certified by ASCO's Quality Oncology Practice Initiative; **Eight** are in Tennessee.

There are 190 practices in CMS' Oncology Care Model; Four are in Tennessee.

Sources

American Cancer Society Facts and Figures, 2018
ASCO QOPI Certified Practices by State, 2018
ASCO Workforce Information System
CMS Medicare Physician Compare
CMS/Office of Enterprise Data & Analytics, March 2018





Cancer Care in Texas



Cases Diagnosed (Projected 2018)

121,860

Medicare Beneficiaries (December 2017) 2,814,455

Number of Oncology Practices

125

Cancer Deaths (Projected 2018)

41,030

Medicaid & CHIP Beneficiaries (December 2017)

4,792,589

Number of Oncologists

1,541

NIH Research Impact

NIH Funded Institutions (2017)
116

Total NIH Grant Funding (2017) \$1,160,644,529 Research Projects Funded (2017) **2,764**

NIH Funding Improves Research Opportunity

Four NCI Designated Cancer Centers **1,123** NCI supported clinical trials

NIH Funding Improves Economic Opportunity

NIH grants created and supported more than **24,341 jobs** in 2017 and generated **\$3.8 billion** in new economic activity.

Quality Improvement

Nearly 300 practices are certified by ASCO's Quality Oncology Practice Initiative; **Seven** are in Texas.

There are 190 practices in CMS' Oncology Care Model; Eight are in Texas.


Sources

American Cancer Society Facts and Figures, 2018
ASCO QOPI Certified Practices by State, 2018
ASCO Workforce Information System
CMS Medicare Physician Compare
CMS/Office of Enterprise Data & Analytics, March 2018





Cancer Care in Utah



Cases Diagnosed (Projected 2018)

10,950

Medicare Beneficiaries (December 2017)

261,426

Number of Oncology Practices 7

Cancer Deaths (Projected 2018)

3,270

Medicaid & CHIP Beneficiaries (December 2017)

299,556

Number of Oncologists

147

NIH Research Impact

NIH Funded Institutions (2017)
24

Total NIH Grant Funding (2017) \$198,103,596 Research Projects Funded (2017)
479

NIH Funding Improves Research Opportunity

One NCI Designated Cancer Center 297 NCI supported clinical trials

NIH Funding Improves Economic Opportunity

NIH grants created and supported more than **4,014 jobs** in 2017 and generated **\$548 million** in new economic activity.

Quality Improvement

Nearly 300 practices are certified by ASCO's Quality Oncology Practice Initiative; **Zero** are in Utah.

There are 190 practices in CMS' Oncology Care Model; **One** is in Utah.

Sources

American Cancer Society Facts and Figures, 2018
ASCO QOPI Certified Practices by State, 2018
ASCO Workforce Information System
CMS Medicare Physician Compare
CMS/Office of Enterprise Data & Analytics, March 2018





Cancer Care in Vermont



Cases Diagnosed (Projected 2018) 3,840

Medicare Beneficiaries (December 2017) 103,698

Number of Oncology Practices 9

Cancer Deaths (Projected 2018)

1,450

Medicaid & CHIP Beneficiaries (December 2017)

162,593

Number of Oncologists

45

NIH Research Impact

NIH Funded Institutions (2017)

6

Total NIH Grant Funding (2017) \$49,305,329

Research Projects Funded (2017)
111

NIH Funding Improves Research Opportunity

Zero NCI Designated Cancer Centers **77** NCI supported clinical trials

NIH Funding Improves Economic Opportunity

NIH grants created and supported more than **764 jobs** in 2017 and generated **\$108.6 million** in new economic activity.

Quality Improvement

Nearly 300 practices are certified by ASCO's Quality Oncology Practice Initiative; **Zero** are in Maine.

There are 190 practices in CMS' Oncology Care Model; **Zero** are in Maine.

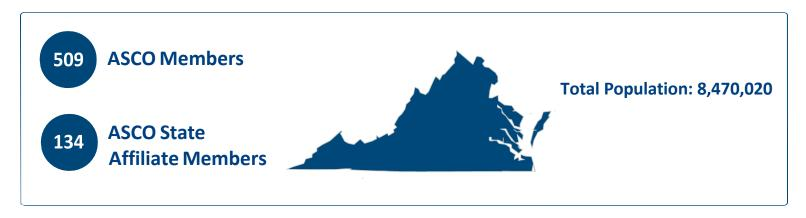
Sources

American Cancer Society Facts and Figures, 2018
ASCO QOPI Certified Practices by State, 2018
ASCO Workforce Information System
CMS Medicare Physician Compare
CMS/Office of Enterprise Data & Analytics, March 2018





Cancer Care in Virginia



Cases Diagnosed (Projected 2018)

42,420

Medicare Beneficiaries (December 2017)

914,191 Number of Oncology Practices

43

Cancer Deaths (Projected 2018)

15,260

Medicaid & CHIP Beneficiaries (December 2017) 1,014,833

Number of Oncologists

470

NIH Research Impact

NIH Funded Institutions (2017) **79**

Total NIH Grant Funding (2017) \$376,960,324

Research Projects Funded (2017) **883**

NIH Funding Improves Research Opportunity

Two NCI Designated Cancer Centers **237** NCI supported clinical trials

NIH Funding Improves Economic Opportunity

NIH grants created and supported more than **5,765 jobs** in 2017 and generated **\$1.1 billion** in new economic activity.

Quality Improvement

Nearly 300 practices are certified by ASCO's Quality Oncology Practice Initiative; **Ten** are in Virginia.

There are 190 practices in CMS' Oncology Care Model; **Nine** are in Virginia.

Sources

American Cancer Society Facts and Figures, 2018
ASCO QOPI Certified Practices by State, 2018
ASCO Workforce Information System
CMS Medicare Physician Compare
CMS/Office of Enterprise Data & Analytics, March 2018





Cancer Care in Washington



Total Population: 7,405,743

Cases Diagnosed (Projected 2018)

36,170

Medicare Beneficiaries (December 2017) 827,610

Number of Oncology Practices

50

Cancer Deaths (Projected 2018)

13,030

Medicaid & CHIP Beneficiaries (December 2017) 1,775,327

Number of Oncologists

548

NIH Research Impact

NIH Funded Institutions (2017) **64**

Total NIH Grant Funding (2017) \$998,183,675

Research Projects Funded (2017) 1,656

NIH Funding Improves Research Opportunity

One NCI Designated Cancer Center533 NCI supported clinical trials

NIH Funding Improves Economic Opportunity

NIH grants created and supported more than **14,051 jobs** in 2017 and generated **\$2.4 billion** in new economic activity.

Quality Improvement

Nearly 300 practices are certified by ASCO's Quality Oncology Practice Initiative; **Four** are in Washington.

There are 190 practices in CMS' Oncology Care Model; **Three** are in Washington.

Sources

American Cancer Society Facts and Figures, 2018
ASCO QOPI Certified Practices by State, 2018
ASCO Workforce Information System
CMS Medicare Physician Compare
CMS/Office of Enterprise Data & Analytics, March 2018





Cancer Care in West Virginia



Cases Diagnosed (Projected 2018)

12,110

Medicare Beneficiaries (December 2017)

298,565

Number of Oncology Practices

20

Cancer Deaths (Projected 2018)

4,900

Medicaid & CHIP Beneficiaries (December 2017) 549,678

Number of Oncologists

103

NIH Research Impact

NIH Funded Institutions (2017)

5

Total NIH Grant Funding (2017) \$28,279,075 Research Projects Funded (2017) 58

NIH Funding Improves Research Opportunity

Zero NCI Designated Cancer Centers **109** NCI supported clinical trials

NIH Funding Improves Economic Opportunity

NIH grants created and supported more than **617 jobs** in 2017 and generated **\$92.3 million** in new economic activity.

Quality Improvement

Nearly 300 practices are certified by ASCO's Quality Oncology Practice Initiative; **Four** are in West Virginia.

There are 190 practices in CMS' Oncology Care Model; **Two** are in West Virginia.

Sources

American Cancer Society Facts and Figures, 2018
ASCO QOPI Certified Practices by State, 2018
ASCO Workforce Information System
CMS Medicare Physician Compare
CMS/Office of Enterprise Data & Analytics, March 2018





Cancer Care in Wisconsin



Cases Diagnosed (Projected 2018)

33,340

Medicare Beneficiaries (December 2017) 802,990

Number of Oncology Practices

48

Cancer Deaths (Projected 2018)

11,840

Medicaid & CHIP Beneficiaries (December 2017) 1,034,480

Number of Oncologists

484

NIH Research Impact

NIH Funded Institutions (2017)
45

Total NIH Grant Funding (2017) \$424,884,794 Research Projects Funded (2017) **915**

NIH Funding Improves Research Opportunity

One NCI Designated Cancer Center 339 NCI supported clinical trials

NIH Funding Improves Economic Opportunity

NIH grants created and supported more than **6,903 jobs** in 2017 and generated **\$1.12 billion** in new economic activity.

Quality Improvement

Nearly 300 practices are certified by ASCO's Quality Oncology Practice Initiative; **Nine** are in Wisconsin.

There are 190 practices in CMS' Oncology Care Model; **Two** are in Wisconsin.

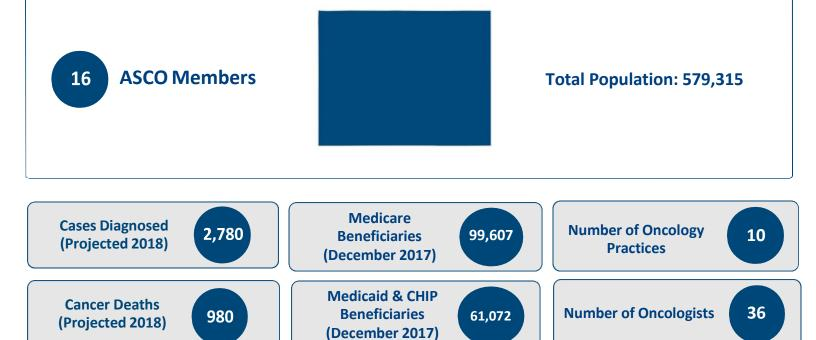
Sources

American Cancer Society Facts and Figures, 2018
ASCO QOPI Certified Practices by State, 2018
ASCO Workforce Information System
CMS Medicare Physician Compare
CMS/Office of Enterprise Data & Analytics, March 2018





Cancer Care in Wyoming



NIH Research Impact

NIH Funded Institutions (2017)
5

Total NIH Grant Funding (2017) \$12,436,531

Research Projects Funded (2017)

19

NIH Funding Improves Research Opportunity

Zero NCI Designated Cancer Centers **72** NCI supported clinical trials

NIH Funding Improves Economic Opportunity

NIH grants created and supported more than **285 jobs** in 2017 and generated **\$42.3 million** in new economic activity.

Quality Improvement

Nearly 300 practices are certified by ASCO's Quality Oncology Practice Initiative; **Zero** are in Wyoming.

There are 190 practices in CMS' Oncology Care Model; **Zero** are in Wyoming.

Sources

American Cancer Society Facts and Figures, 2018
ASCO QOPI Certified Practices by State, 2018
ASCO Workforce Information System
CMS Medicare Physician Compare
CMS/Office of Enterprise Data & Analytics, March 2018

