

Cancer Care in Kansas











Cancer Deaths (Projected 2018)



Medicaid & CHIP Beneficiaries (December 2017)



Number of Oncologists



NIH Research Impact

NIH Funded Institutions (2017)

14

Total NIH Grant Funding (2017) \$100,626,042 Research Projects Funded (2017) **231**

NIH Funding Improves Research Opportunity

One NCI Designated Cancer Center 236 NCI supported clinical trials

NIH Funding Improves Economic Opportunity

NIH grants created and supported more than **1,734 jobs** in 2017 and generated **\$284.6 million** in new economic activity.

Quality Improvement

Nearly 300 practices are certified by ASCO's Quality Oncology Practice Initiative; **Three** are in Kansas.

There are 190 practices in CMS' Oncology Care Model; **Zero** are in Kansas.

Sources

American Cancer Society Facts and Figures, 2018
ASCO QOPI Certified Practices by State, 2018
ASCO Workforce Information System
CMS Medicare Physician Compare
CMS/Office of Enterprise Data & Analytics, March 2018





Cancer Care in Kentucky



Cases Diagnosed (Projected 2018)

25,990

Medicare Beneficiaries (December 2017) 675,510

Number of Oncology Practices 43

Cancer Deaths (Projected 2018)

10,590

Medicaid & CHIP Beneficiaries (December 2017)

1,272,976

Number of Oncologists

291

NIH Research Impact

NIH Funded Institutions (2017)
24

Total NIH Grant Funding (2017) \$188,040,144 Research Projects Funded (2017)
436

NIH Funding Improves Research Opportunity

One NCI Designated Cancer Center 187 NCI supported clinical trials

NIH Funding Improves Economic Opportunity

NIH grants created and supported more than **3,229 jobs** in 2017 and generated **\$482.9 million** in new economic activity.

Quality Improvement

Nearly 300 practices are certified by ASCO's Quality Oncology Practice Initiative; **Three** are in Kentucky.

There are 190 practices in CMS' Oncology Care Model; **Two** are in Kentucky.

Sources

American Cancer Society Facts and Figures, 2018
ASCO QOPI Certified Practices by State, 2018
ASCO Workforce Information System
CMS Medicare Physician Compare
CMS/Office of Enterprise Data & Analytics, March 2018

The Henry J. Kaiser Family Foundation, Total Medicaid and CHIP Enrollment NCI National Designated Cancer Centers
NIH Awards by Location & Organization, 2017.
United for Medical Research, State by State 2017
U.S. Census Bureau, Annual Population Estimates, 2017



45,000 physicians and other health professionals who care for people with cancer.





Cancer Care in Louisiana

239 ASCO Members

ASCO State
Affiliate Members



Total Population: 4,684,333

Cases Diagnosed (Projected 2018)

25,080

Medicare Beneficiaries (December 2017) 625,524

Number of Oncology Practices 43

Cancer Deaths (Projected 2018)

9,370

Medicaid & CHIP Beneficiaries (December 2017) 1,455,541

Number of Oncologists

261

NIH Research Impact

NIH Funded Institutions (2017)

17

Total NIH Grant Funding (2017) \$141,655,706 Research Projects Funded (2017) **285**

NIH Funding Improves Research Opportunity

Zero NCI Designated Cancer Centers **155** NCI supported clinical trials

NIH Funding Improves Economic Opportunity

NIH grants created and supported more than **2,977 jobs** in 2017 and generated **\$418 million** in new economic activity.

Quality Improvement

Nearly 300 practices are certified by ASCO's Quality Oncology Practice Initiative; **Four** are in Louisiana.

There are 190 practices in CMS' Oncology Care Model; Four are in Louisiana.

Sources

American Cancer Society Facts and Figures, 2018
ASCO QOPI Certified Practices by State, 2018
ASCO Workforce Information System
CMS Medicare Physician Compare
CMS/Office of Enterprise Data & Analytics, March 2018





Cancer Care in Maine



Medicare **Cases Diagnosed** Number of Oncology **Beneficiaries** 23 8,600 233,030 (Projected 2018) **Practices** (December 2017) Medicaid & CHIP **Cancer Deaths Number of Oncologists** 89 3,360 261,163 Beneficiaries (Projected 2018) (December 2017)

NIH Research Impact

NIH Funded Institutions (2017)
9

Total NIH Grant Funding (2017) \$89,376,475

Research Projects Funded (2017)
129

NIH Funding Improves Research Opportunity

One NCI Designated Cancer Center 90 NCI supported clinical trials

NIH Funding Improves Economic Opportunity

NIH grants created and supported more than **1,513 jobs** in 2017 and generated **\$204.4 million** in new economic activity.

Quality Improvement

Nearly 300 practices are certified by ASCO's Quality Oncology Practice Initiative; **Five** are in Maine.

There are 190 practices in CMS' Oncology Care Model; **One** is in Maine.

Sources

American Cancer Society Facts and Figures, 2018
ASCO QOPI Certified Practices by State, 2018
ASCO Workforce Information System
CMS Medicare Physician Compare
CMS/Office of Enterprise Data & Analytics, March 2018





Cancer Care in Maryland





Total Population: 6,052,177

Cases Diagnosed (Projected 2018)

33,810

Medicare Beneficiaries (December 2017) 605,908

Number of Oncology Practices

57

Cancer Deaths (Projected 2018)

10,780

Medicaid & CHIP Beneficiaries (December 2017)

1,305,442

Number of Oncologists

499

NIH Research Impact

NIH Funded Institutions (2017) **152**

Total NIH Grant Funding (2017) \$1,611,922,948 Research Projects Funded (2017)

2.368

NIH Funding Improves Research Opportunity

Two NCI Designated Cancer Centers **724** NCI supported clinical trials

NIH Funding Improves Economic Opportunity

NIH grants created and supported more than **20,836 jobs** in 2017 and generated **\$3.7 billion** in new economic activity.

Quality Improvement

Nearly 300 practices are certified by ASCO's Quality Oncology Practice Initiative; **Six** are in Maryland.

There are 190 practices in CMS' Oncology Care Model; **Zero** are in Maryland.

Sources

American Cancer Society Facts and Figures, 2018
ASCO QOPI Certified Practices by State, 2018
ASCO Workforce Information System
CMS Medicare Physician Compare
CMS/Office of Enterprise Data & Analytics, March 2018







Cancer Care in Massachusetts



Cases Diagnosed (Projected 2018)

37,130

Medicare Beneficiaries (December 2017) 979,896

Number of Oncology Practices

57

Cancer Deaths (Projected 2018)

12,610

Medicaid & CHIP Beneficiaries (December 2017)

1,668,763

Number of Oncologists

834

NIH Research Impact

NIH Funded Institutions (2017) **203**

Total NIH Grant Funding (2017) \$2,716,744,336

Research Projects Funded (2017) 5.185

NIH Funding Improves Research Opportunity

Two NCI Designated Cancers Centers **1,014** NCI supported clinical trials

NIH Funding Improves Economic Opportunity

NIH grants created and supported more than **32,788 jobs** in 2017 and generated **\$6.35 billion** in new economic activity.

Quality Improvement

Nearly 300 practices are certified by ASCO's Quality Oncology Practice Initiative; **Five** are in Massachusetts.

There are 190 practices in CMS' Oncology Care Model; **Five** are in Massachusetts.

Sources

American Cancer Society Facts and Figures, 2018
ASCO QOPI Certified Practices by State, 2018
ASCO Workforce Information System
CMS Medicare Physician Compare
CMS/Office of Enterprise Data & Analytics, March 2018





Cancer Care in Michigan





Total Population: 9,962,311



56,590

Affiliate Members

Medicare Beneficiaries (December 2017)

Number of Oncology Practices 113

Cancer Deaths (Projected 2018)

21,380

Medicaid & CHIP Beneficiaries (December 2017) 2,338,919

Number of Oncologists

685

NIH Research Impact

NIH Funded Institutions (2017)
47

Total NIH Grant Funding (2017) \$707,701,422 Research Projects Funded (2017)
1.598

NIH Funding Improves Research Opportunity

Two NCI Designated Cancers Centers **597** NCI supported clinical trials

NIH Funding Improves Economic Opportunity

NIH grants created and supported more than **11,442 jobs** in 2017 and generated **\$1,835.9 million** in new economic activity.

Quality Improvement

Nearly 300 practices are certified by ASCO's Quality Oncology Practice Initiative; **Seventeen** are in Michigan.

There are 190 practices in CMS' Oncology Care Model; Six are in Michigan.

Sources

American Cancer Society Facts and Figures, 2018
ASCO QOPI Certified Practices by State, 2018
ASCO Workforce Information System
CMS Medicare Physician Compare
CMS/Office of Enterprise Data & Analytics, March 2018





Cancer Care in Minnesota



Cases Diagnosed (Projected 2018)

31,270

Medicare
Beneficiaries
(December 2017)

745,315

Number of Oncology Practices

42

Cancer Deaths (Projected 2018)

10,080

Medicaid & CHIP Beneficiaries (December 2017)

1,060,478

Number of Oncologists

528

NIH Research Impact

NIH Funded Institutions (2017)
38

Total NIH Grant Funding (2017) \$557,123,766

Research Projects Funded (2017)

1,121

NIH Funding Improves Research Opportunity

Two NCI Designated Cancer Centers **562** NCI supported clinical trials

NIH Funding Improves Economic Opportunity

NIH grants created and supported more than **8,398 jobs** in 2017 and generated **\$1.45 billion** in new economic activity.

Quality Improvement

Nearly 300 practices are certified by ASCO's Quality Oncology Practice Initiative; **Seven** are in Minnesota.

There are 190 practices in CMS' Oncology Care Model; **Zero** are in Minnesota.

Sources

American Cancer Society Facts and Figures, 2018
ASCO QOPI Certified Practices by State, 2018
ASCO Workforce Information System
CMS Medicare Physician Compare
CMS/Office of Enterprise Data & Analytics, March 2018





Cancer Care in Mississippi



Cases Diagnosed (Projected 2018)

18,130

Medicare Beneficiaries (December 2017) 418,393

Number of Oncology Practices

21

Cancer Deaths (Projected 2018)

6,750

Medicaid & CHIP Beneficiaries (December 2017)

663,645

Number of Oncologists

166

NIH Research Impact

NIH Funded Institutions (2017) **7**

Total NIH Grant Funding (2017) \$53,222,195

Research Projects Funded (2017)

NIH Funding Improves Research Opportunity

Zero NCI Designated Cancer Centers **102** NCI supported clinical trials

NIH Funding Improves Economic Opportunity

NIH grants created and supported more than **1,134 jobs** in 2017 and generated **\$159.6 million** in new economic activity.

Quality Improvement

Nearly 300 practices are certified by ASCO's Quality Oncology Practice Initiative; **One** is in Mississippi.

There are 190 practices in CMS' Oncology Care Model; **Two** are in Mississippi.

Sources

American Cancer Society Facts and Figures, 2018
ASCO QOPI Certified Practices by State, 2018
ASCO Workforce Information System
CMS Medicare Physician Compare
CMS/Office of Enterprise Data & Analytics, March 2018

The Henry J. Kaiser Family Foundation, Total Medicaid and CHIP Enrollment NCI National Designated Cancer Centers
NIH Awards by Location & Organization, 2017.
United for Medical Research, State by State 2017
U.S. Census Bureau, Annual Population Estimates, 2017

Questions? Contact Amanda Schwartz at Amanda. Schwartz@asco.org





Cancer Care in Missouri



Cases Diagnosed (Projected 2018)

35,520

Medicare Beneficiaries (December 2017) 892,511

Number of Oncology Practices

52

Cancer Deaths (Projected 2018)

13,280

Medicaid & CHIP Beneficiaries (December 2017)

957,642

Number of Oncologists

475

NIH Research Impact

NIH Funded Institutions (2017)
35

Total NIH Grant Funding (2017) \$537,473,067 Research Projects Funded (2017) 1,209

NIH Funding Improves Research Opportunity

One NCI Designated Cancer Center601 NCI supported clinical trials

NIH Funding Improves Economic Opportunity

NIH grants created and supported more than **7,569 jobs** in 2017 and generated **\$1.3 billion** in new economic activity.

Quality Improvement

Nearly 300 practices are certified by ASCO's Quality Oncology Practice Initiative; **Four** are in Missouri.

There are 190 practices in CMS' Oncology Care Model; **Zero** are in Missouri.

Sources

American Cancer Society Facts and Figures, 2018
ASCO QOPI Certified Practices by State, 2018
ASCO Workforce Information System
CMS Medicare Physician Compare
CMS/Office of Enterprise Data & Analytics, March 2018





Cancer Care in Montana



Cases Diagnosed (Projected 2018)

6,080

Medicare
Beneficiaries
(December 2017)

146,681

Number of Oncology Practices 14

Cancer Deaths (Projected 2018)

2,110

Medicaid & CHIP Beneficiaries (December 2017) 271,283

Number of Oncologists

68

NIH Research Impact

NIH Funded Institutions (2017)

14

Total NIH Grant Funding (2017) \$35,990,724

Research Projects Funded (2017) **69**

NIH Funding Improves Research Opportunity

Zero NCI Designated Cancer Centers **110** NCI supported clinical trials

NIH Funding Improves Economic Opportunity

NIH grants created and supported more than **700 jobs** in 2017 and generated **\$91.5 million** in new economic activity.

Quality Improvement

Nearly 300 practices are certified by ASCO's Quality Oncology Practice Initiative; **Three** are in Montana.

There are 190 practices in CMS' Oncology Care Model; **Zero** are in Montana.

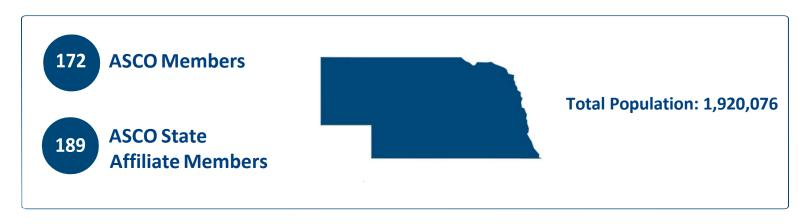
Sources

American Cancer Society Facts and Figures, 2018
ASCO QOPI Certified Practices by State, 2018
ASCO Workforce Information System
CMS Medicare Physician Compare
CMS/Office of Enterprise Data & Analytics, March 2018





Cancer Care in Nebraska



Cases Diagnosed (Projected 2018)

Medicare
Beneficiaries
(December 2017)

Number of Oncology Practices 19

Cancer Deaths (Projected 2018)

3,550

Medicaid & CHIP Beneficiaries (December 2017) 242,321

Number of Oncologists

126

NIH Research Impact

NIH Funded Institutions (2017)

10

Total NIH Grant Funding (2017) \$108,033,678 Research Projects Funded (2017)
234

NIH Funding Improves Research Opportunity

One NCI Designated Cancer Center 174 NCI supported clinical trials

NIH Funding Improves Economic Opportunity

NIH grants created and supported more than **1,917 jobs** in 2017 and generated **\$271.9 million** in new economic activity.

Quality Improvement

Nearly 300 practices are certified by ASCO's Quality Oncology Practice Initiative; **Eight** are in Nebraska.

There are 190 practices in CMS' Oncology Care Model; **One** is in Nebraska.

Sources

American Cancer Society Facts and Figures, 2018
ASCO QOPI Certified Practices by State, 2018
ASCO Workforce Information System
CMS Medicare Physician Compare
CMS/Office of Enterprise Data & Analytics, March 2018

The Henry J. Kaiser Family Foundation, Total Medicaid and CHIP Enrollment NCI National Designated Cancer Centers
NIH Awards by Location & Organization, 2017.
United for Medical Research, State by State 2017
U.S. Census Bureau, Annual Population Estimates, 2017

Questions? Contact Amanda Schwartz at Amanda. Schwartz@asco.org





Cancer Care in Nevada



Cases Diagnosed (Projected 2018)

14,060

Medicare
Beneficiaries
(December 2017)

341,529

Number of Oncology Practices

16

Cancer Deaths (Projected 2018)

5,330

Medicaid & CHIP Beneficiaries (December 2017) 638,420

Number of Oncologists

107

NIH Research Impact

NIH Funded Institutions (2017) **7**

Total NIH Grant Funding (2017) \$31,509,616

Research Projects Funded (2017) **56**

NIH Funding Improves Research Opportunity

Zero NCI Designated Cancer Centers **123** NCI supported clinical trials

NIH Funding Improves Economic Opportunity

NIH grants created and supported more than **925 jobs** in 2017 and generated **\$148 million** in new economic activity.

Quality Improvement

Nearly 300 practices are certified by ASCO's Quality Oncology Practice Initiative; **Zero** are in Nevada.

There are 190 practices in CMS' Oncology Care Model; **Zero** are in Nevada.

Sources

American Cancer Society Facts and Figures, 2018
ASCO QOPI Certified Practices by State, 2018
ASCO Workforce Information System
CMS Medicare Physician Compare
CMS/Office of Enterprise Data & Analytics, March 2018





Cancer Care in New Hampshire



Cases Diagnosed (Projected 2018)

8,600

Medicare Beneficiaries (December 2017) 233,030

Number of Oncology Practices

23

Cancer Deaths (Projected 2018)

3,360

Medicaid & CHIP Beneficiaries (December 2017) 261,163

Number of Oncologists

89

NIH Research Impact

NIH Funded Institutions (2017)
9

Total NIH Grant Funding (2017) \$89,376,475

Research Projects Funded (2017)
129

NIH Funding Improves Research Opportunity

One NCI Designated Cancer Center 90 NCI supported clinical trials

NIH Funding Improves Economic Opportunity

NIH grants created and supported more than **1,513 jobs** in 2017 and generated **\$204.4 million** in new economic activity.

Quality Improvement

Nearly 300 practices are certified by ASCO's Quality Oncology Practice Initiative; **Five** are in New Hampshire.

There are 190 practices in CMS' Oncology Care Model; **One** is in New Hampshire.

Sources

American Cancer Society Facts and Figures, 2018
ASCO QOPI Certified Practices by State, 2018
ASCO Workforce Information System
CMS Medicare Physician Compare
CMS/Office of Enterprise Data & Analytics, March 2018





Cancer Care in New Jersey



Cases Diagnosed (Projected 2018)

53,260

Medicare Beneficiaries (December 2017) 1,149,607

Number of Oncology Practices 101

Cancer Deaths (Projected 2018)

16,040

Medicaid & CHIP Beneficiaries (December 2017) 1,745,461

Number of Oncologists

641

NIH Research Impact

NIH Funded Institutions (2017) **62**

Total NIH Grant Funding (2017) \$241,011,762 Research Projects Funded (2017) **572**

NIH Funding Improves Research Opportunity

One NCI Designated Cancer Center 396 NCI supported clinical trials

NIH Funding Improves Economic Opportunity

NIH grants created and supported more than **4,813 jobs** in 2017 and generated **\$903 million** in new economic activity.

Quality Improvement

Nearly 300 practices are certified by ASCO's Quality Oncology Practice Initiative; **Five** are in New Jersey.

There are 190 practices in CMS' Oncology Care Model; Nine are in New Jersey.

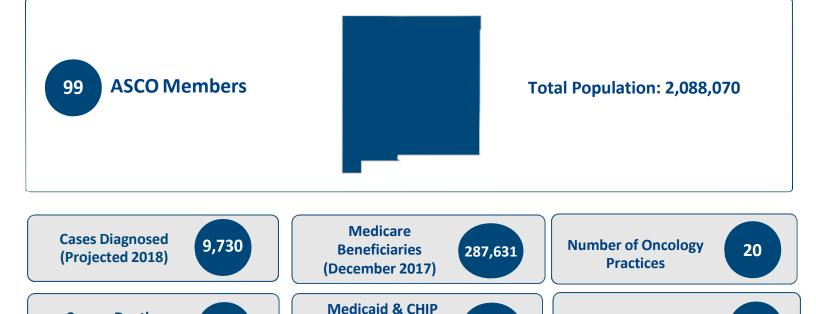
Sources

American Cancer Society Facts and Figures, 2018
ASCO QOPI Certified Practices by State, 2018
ASCO Workforce Information System
CMS Medicare Physician Compare
CMS/Office of Enterprise Data & Analytics, March 2018





Cancer Care in New Mexico



NIH Research Impact

743,780

Beneficiaries

(December 2017)

NIH Funded Institutions (2017)
114

3,750

Cancer Deaths

(Projected 2018)

Total NIH Grant Funding (2017) \$100,267,575 Research Projects Funded (2017)
205

114

Number of Oncologists

NIH Funding Improves Research Opportunity

One NCI Designated Cancer Center 151 NCI supported clinical trials

NIH Funding Improves Economic Opportunity

NIH grants created and supported more than **1,542 jobs** in 2017 and generated **\$240.7 million** in new economic activity.

Quality Improvement

Nearly 300 practices are certified by ASCO's Quality Oncology Practice Initiative; **Six** are in New Mexico.

There are 190 practices in CMS' Oncology Care Model; **Three** are in New Mexico.

Sources

American Cancer Society Facts and Figures, 2018
ASCO QOPI Certified Practices by State, 2018
ASCO Workforce Information System
CMS Medicare Physician Compare
CMS/Office of Enterprise Data & Analytics, March 2018





Cancer Care in New York



Cases Diagnosed (Projected 2018)

110,800

Medicare Beneficiaries (December 2017) 2,711,920

Number of Oncology
Practices

198

Cancer Deaths (Projected 2018)

35,350

Medicaid & CHIP Beneficiaries (December 2017) 6,472,095

Number of Oncologists

1,723

NIH Research Impact

NIH Funded Institutions (2017)

183

Total NIH Grant Funding (2017) \$2,386,044,645

Research Projects Funded (2017) **5.056**

NIH Funding Improves Research Opportunity

Seven NCI Designated Cancer Centers **1,370** NCI supported clinical trials

NIH Funding Improves Economic Opportunity

NIH grants created and supported more than **29,679 jobs** in 2017 and generated **\$5.9 billion** in new economic activity.

Quality Improvement

Nearly 300 practices are certified by ASCO's Quality Oncology Practice Initiative; **Fifteen** are in New York.

There are 190 practices in CMS' Oncology Care Model; Thirteen are in New York.

Sources

American Cancer Society Facts and Figures, 2018
ASCO QOPI Certified Practices by State, 2018
ASCO Workforce Information System
CMS Medicare Physician Compare
CMS/Office of Enterprise Data & Analytics, March 2018





Cancer Care in North Carolina



Cases Diagnosed (Projected 2018) 55,130

Medicare Beneficiaries (December 2017) 1,392,299 Nu

Number of Oncology Practices

Cancer Deaths (Projected 2018)

20,380

Medicaid & CHIP Beneficiaries (December 2017) 2,043,322

Number of Oncologists

701

68

NIH Research Impact

NIH Funded Institutions (2017)

104

Total NIH Grant Funding (2017) \$1,245,779,004 Research Projects Funded (2017)
2,330

NIH Funding Improves Research Opportunity

Three NCI Designated Cancer Centers **663** NCI supported clinical trials

NIH Funding Improves Economic Opportunity

NIH grants created and supported more than **20,242 jobs** in 2017 and generated **\$3.09 billion** in new economic activity.

Quality Improvement

Nearly 300 practices are certified by ASCO's Quality Oncology Practice Initiative; **Eleven** are in North Carolina.

There are 190 practices in CMS' Oncology Care Model; **Zero** are in North Carolina.

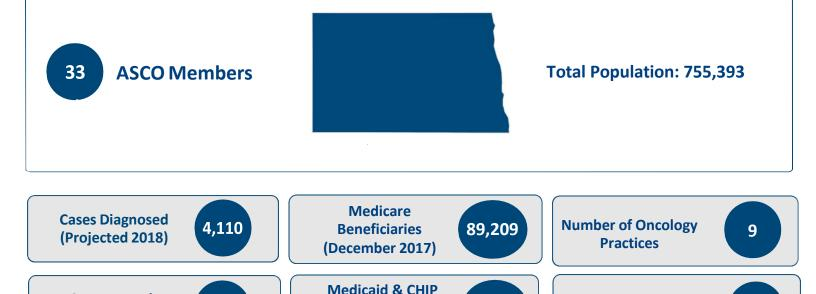
Sources

American Cancer Society Facts and Figures, 2018
ASCO QOPI Certified Practices by State, 2018
ASCO Workforce Information System
CMS Medicare Physician Compare
CMS/Office of Enterprise Data & Analytics, March 2018





Cancer Care in North Dakota



NIH Research Impact

93,983

NIH Funded Institutions (2017)
3

1,290

Cancer Deaths

(Projected 2018)

Total NIH Grant Funding (2017) \$18,385,626

Beneficiaries

(December 2017)

Research Projects Funded (2017)
31

65

Number of Oncologists

NIH Funding Improves Research Opportunity

Zero NCI Designated Cancer Centers **117** NCI supported clinical trials

NIH Funding Improves Economic Opportunity

NIH grants created and supported more than **403 jobs** in 2017 and generated **\$63.2 million** in new economic activity.

Quality Improvement

Nearly 300 practices are certified by ASCO's Quality Oncology Practice Initiative; **One** is in North Dakota.

There are 190 practices in CMS' Oncology Care Model; **Zero** are in North Dakota.

Sources

American Cancer Society Facts and Figures, 2018
ASCO QOPI Certified Practices by State, 2018
ASCO Workforce Information System
CMS Medicare Physician Compare
CMS/Office of Enterprise Data & Analytics, March 2018

